segro v-park GRAND UNION

INDUSTRIAL SPACE TO LET RANGING FROM 1,871 TO 32,368 SQ FT

NW10 7UD



Developed by



In partnership with Berkeley
Group
St George
Beiged for life

CONTENTS

- 03 INTRODUCTION
- 05 FLEXIBILITY
- 06 COLLABORATION
- 07 SUSTAINABILITY
- 08 LOCATION

- 11 SPECIFICATION
- 13 FLOOR PLANS
- 20 RESPONSIBLE SEGRO
- 21 COMMUNITY
- 22 CONTACT

SEGRO V

INTRODUCTION

WHEN NOTHING BUT PRIME SPACE IN LONDON WILL DO, IT HAS TO BE SEGRO V-PARK GRAND UNION

SEGRO V-Park Grand Union is a new benchmark in modern industrial space for innovative businesses. Groundbreaking in its quality, sustainability and



INTRODUCTION

IF IT HAS TO BE THE BEST IT CAN BE, **IT HAS TO BE**...

FLEXIBLE

A multi-level, multi-use industrial and commercial hub, with the flexibility to upsize, downsize and tailor each space.

COLLABORATIVE

Facilities shared by a unique blend of businesses, fostering better networking and forming new working relationships.

ENERGY EFFICIENT

Designed to help reduce carbon footprints and energy costs through cutting-edge sustainability features.

ACCESSIBLE

In Park Royal, with easy access to more customers, more opportunities and more of the talent businesses need.

INTEGRATED

With on-site services from SEGRO that include security, management, amenities and support – so you can focus on your core business.



VIBRANT

Part of an evolving and welcoming neighbourhood with new homes, leisure facilities and convenient links to Wembley and central London.

FLEXIBILITY

SPACE WITH FLEXIBILITY AND VERSATILITY AT ITS CORE

Whether you are start-ups, SMEs or firmly established in your markets, SEGRO V-Park Grand Union gives light industrial businesses a platform to collaborate in vibrant spaces tailored to your needs.

The flexible industrial / commercial units range from approx. 1,871 sq ft units through to larger self-contained single floors of 32,368 sq ft, and are available across multiple floors with full fit-out options.

*All lettable areas are approximate and calculated on a Gross External Basis.

FIFTH FLOOR: 6-11 FLEXIBLE UNITS **25,909 SQ FT** (2,407 sq m)*

FOURTH FLOOR: 1-12 FLEXIBLE UNITS **32,313 SQ FT** (3,002 sq m)*


THIRD FLOOR: 3-5 FLEXIBLE UNITS **22,842 SQ FT** (2,122.1 sq m)*

SECOND FLOOR: 1-12 FLEXIBLE UNITS **32,368 SQ FT** (3,007.1 sq m)* SEGRO V-PARK GRAND UNION

A VIBRANT HUB FOR THE INDUSTRIOUS TO THRIVE

Although each customer will occupy a self-contained industrial workspace at SEGRO V-Park Grand Union, all benefit from outstanding communal amenities that enable a working environment that's modern, inclusive and enjoyable.


These include dedicated social and work spaces, from break-out and bookable meeting rooms through to a roof terrace where teams can collaborate and relax. The dedicated reception service is also there to offer support whenever it is needed.



WWW.SEGRO.COM/V-PARKGRANDUNION

SUSTAINABILITY

SEGRO V-PARK GRAND UNION



MAKING SUSTAINABLE THE DEFAULT

SEGRO V-Park Grand Union embodies the very best in energy-saving innovations and measures across its construction process and lifecycle.

The building is designed to support your efforts in reducing your carbon footprint and achieving your sustainability goals.

BREEAM BREEAM 'Excellent' BREEAM

Photovoltaic panels

Living internal

green wall

heat pumps

Air source

LED Electric ch

lighting



Electric charging points Carbon Life (cars and vans) modelling



LOCATION

Б

EGRO V-

A RARE SPACE IN A RARE LOCATION

With a location that makes commutes, transport and logistics easier than ever, SEGRO V-Park Grand Union is based in Park Royal – one of London's most sought-after industrial areas.

The building fronts onto the North Circular (A406), and the nearby A40 provides easy, quick access to central London. The M25 orbiting London is also easy to get to, as is the M1 running north. All of these routes mean businesses can more easily access the talent that they need to expand their reach.

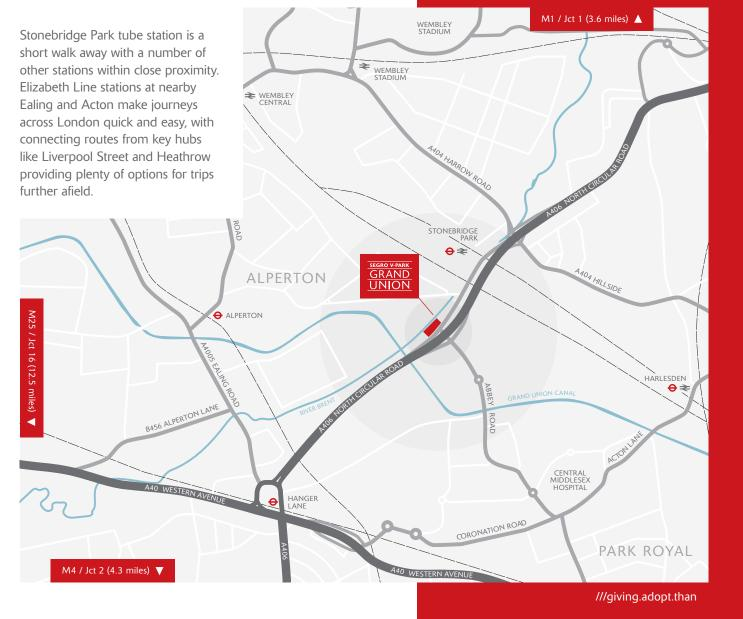
Wembley Stadium and London Designer Outlet are close by, with a wealth of retail and leisure facilities to take advantage of.

WWW.SEGRO.COM/V-PARKGRANDUNION



CONNECTIONS

SEGRO V-PARK GRAND UNION



DISTANCES

A406 North Circular Road	0.1 miles
Stonebridge Park (Bakerloo and Overground line	0.5 miles s)
A40 Western Avenue	1 mile
Hanger Lane (Central line)	1.3 miles
Park Royal (Piccadilly line)	1.8 miles
Harlesden (Piccadilly line) (Bakerloo and Overground line	1.8 miles
North Acton (Central line)	1.9 miles
Ealing Broadway (Elizabeth line)	1.9 miles
M1 (Junction 1)	3.6 miles
Central London Source: Google maps	7.0 miles

CONNECTIONS

Stonebridge Park to London Euston (Overground)	24	mins
Hanger Lane to London Victoria (Underground		mins
Hanger Lane to	26	mins

London Waterloo (Underground)

BUS TRAVEL

(To Beresford Avenue Stop S)

Bus No. 112 (Route Haven Green/ Ealing Broadway to North Finchley)

Bus No. 440 (Route Turnham Green Church to First Way)

Bus No. 224 (Route Mitchell Way to Alperton Sainsbury's)

AMENITIES



Park Royal and Alperton areas have a wealth of amenities and experiences on offer that all contribute to a better, more holistic working environment. From nearby cafes, restaurants and nursery to a Co-op supermarket and Anytime Fitness only a short walk away. Wembley Stadium and London Designer Outlet are also close by, with a wealth of retail and leisure facilities to take advantage of.

AMENITIES

Anytime Fitness	0.4 miles
Co-op Supermarket	0.5 miles
London Designer Outlet	1.8 miles
Wembley Stadium	1.9 miles

Source: Google maps

CAFES & RESTAURANTS

Ace Cafe London	0.1 miles
The Real Pizza Company	0.4 miles
Patisserie Patchi	0.6 miles
Mumbai Local Wembley	1.1 miles
Beit el Zaytoun	1.1 miles
Levant	1.3 miles

Source: Google maps

LOCATION

SPECIFICATION

WAREHOUSE

- 6m clear height (floors 2 & 3)
- 4m clear height (floors 4 & 5)
- 15 kN/m² floor loading (floors 2 & 3)
- 10 kN/m² floor loading (floors 4 & 5)

EXTERNAL

- 80 allocated car parking spaces
- 8 van spaces
- 5 goods vehicle spaces
- Motorcycle spaces
- Yards suitable for HGVs and vans, with dock levellers and scissor lift creating loading options for all vehicle sizes

SUSTAINABILITY

- BREEAM 'Excellent'
- EPC 'A' rating
- Photovoltaic panels
- 24 electric charging points (cars and vans)
- Air source heat pumps
- Living internal green wall
- Carbon Life modelling

WELLBEING

- Dedicated cycle parking
- Comfortable break-out spaces
- Plentiful natural light

ENHANCEMENTS

- Sprinkler system
- Three Phase power capacity to all units
- 5 service lifts: 2 x 6,500kg; 3 x 2,500kg
- LED lighting


R SECURITY AND RECEPTION

- Dedicated reception service
- 24/7 on-site security

MEETING ROOMS

- Bookable meeting rooms, available for customers only
- Glazed screens
- Air conditioning
- Contemporary finishes





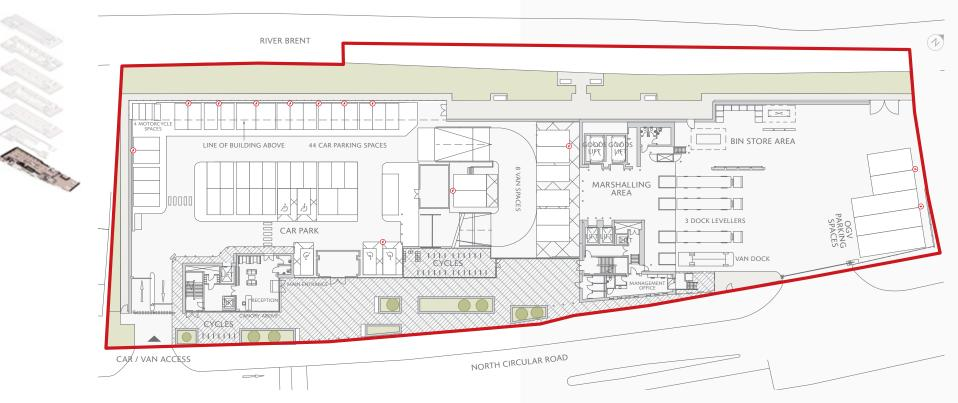
GROUND FLOOR

The ground floor consists of the reception area, management office, communal yard, lifts and parking for all floors. There is also cycle parking and showers for anyone cycling to work.

3 dock levellers 1 access door

• 3.2m clear height

- 2 x large goods lifts
 3 x medium goods lifts
- 5 x medium
- 1 x 10-person lift
- 1 x 8-person lift
- 44 car parking spaces
- 8 van parking spaces 5 OGV parking spaces
- 4 motorcycle spaces
- 46 cycle parking spaces



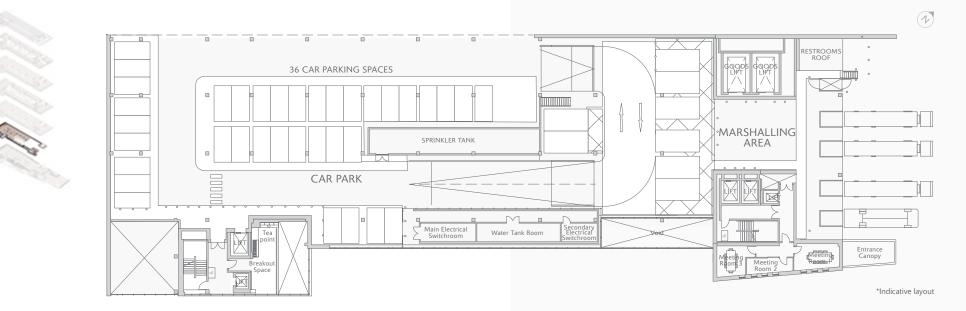
*Indicative layout

FLOOR PLANS

FIRST FLOOR

On the first floor, customers will have access to additional parking, meeting rooms and a break-out space.

- 2.7m clear height
- Break-out space
- 3 x meeting rooms
- 36 car parking spaces
- 2 x large goods lifts
- 3 x medium goods lifts
- 1 x 10-person lift
- 1 x 8-person lift



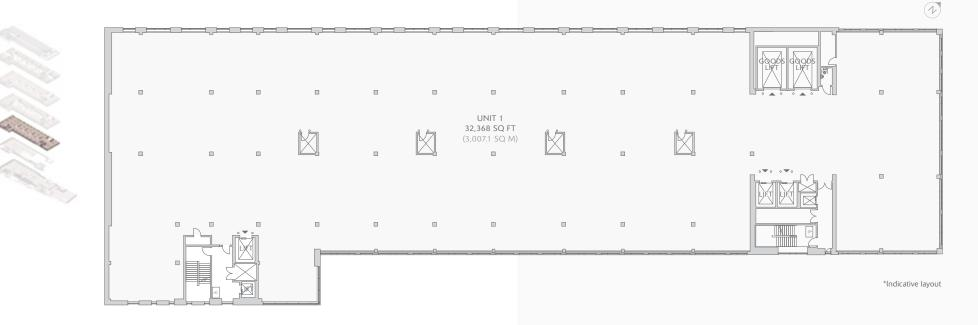
	Number of people
Meeting room 1	1-8 people
Meeting room 2	2-4 people
Meeting room 3	3-8 people

SECOND FLOOR: 32,368 sq ft (3,007.1 sq m)

A single self-contained unit with lift provisions and separate pedestrian access.

- 6m clear height
- 15kN/m² floor loading
- Circulation corridor walls
- 1 x WC

- 2 x large goods lifts
- 3 x medium goods lifts
- 1 x 10-person lift
- 1 x 8-person lift



	sq m	sq ft
Unit 1	3,007.1	32,368

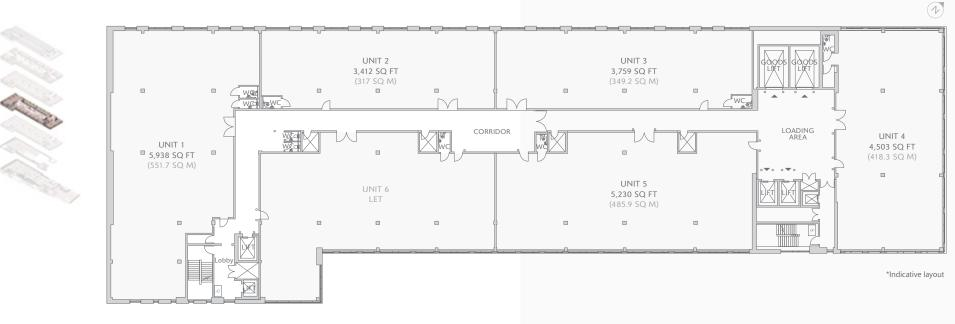
All lettable areas are approximate and calculated on a Gross External Basis.

FLOOR PLANS

THIRD FLOOR: 22,842 sq ft (2,122.1 sq m)

3-5 self-contained units with shared facilities and lift provisions.

- 6m clear height
- 15kN/m² floor loading
- Circulation corridor walls
- 2 x communal WCs
- 2 x large goods lifts
- 3 x medium goods lifts
- 1 x 10-person lift
- 1 x 8-person lift



	sq m	sq ft		sq m	sq ft
Unit 1	551.7	5,938	Unit 4	418.3	4,503
Unit 2	317	3,412	Unit 5	485.9	5,230
Unit 3	349.2	3,759	Unit 6	LET	

All lettable areas are approximate and calculated on a Gross External Basis.

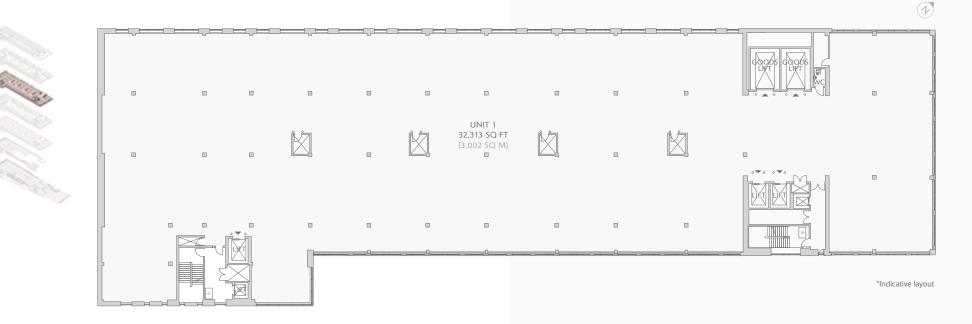
FLOOR PLANS

FOURTH FLOOR: 32,313 sq ft (3,002 sq m)

A single self-contained unit with lift provisions.

- 4m clear height
- 10kN/m² floor loading
- Circulation corridor walls
- 1 x WC

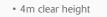
- 2 x large goods lifts
- 3 x medium goods lifts
- 1 x 10-person lift
- 1 x 8-person lift



	sq m	sq ft
Unit 1	3,002	32,313

All lettable areas are approximate and calculated on a Gross External Basis.

6-11 self-contained units with shared facilities and lift provisions.



- 10kN/m² floor loading
- Circulation corridor walls
- 8 x WCs

- 2 x large goods lifts
- 3 x medium goods lifts

1

- 1 x 10-person lift
- 1 x 8-person lift

UNIT 1 2,510 SQ FT (233.2 SQ M)	UNIT 2 2,375 SQ FT (220.6 SQ M)	UNIT 3 PANMEDICA MEDICAL DISTRIBUTION	UNIT 4 1,871 SQ FT (173.8 SQ M)	UNIT 5 1,876 SQ FT (174.3 SQ M)	UNIT 6 2,106 SQ FT (195.7 SQ M)
UNIT 12 2,707 SQ FT (251.5 SQ M)	UNIT 11 2,888 SQ FT (268.3 SQ M)	UNIT 10 2,244 SQ FT (208.5 SQ M)	UNIT 9 2,517 SQ FT (233.8 SQ M)	UNIT 8 2,519 SQ FT (234 SQ M)	UNIT 7 2,296 SQ FT (213.3 SQ M)
			<u></u>	<u>_</u>	*Indicative layout

	sq m	sq ft		sq m	sq ft		sq m	sq ft
Unit 1	233.2	2,510	Unit 5	174.3	1,876	Unit 9	233.8	2,517
Unit 2	220.6	2,375	Unit 6	195.7	2,106	Unit 10	208.5	2,244
Unit 3	LE	T	Unit 7	213.3	2,296	Unit 11	268.3	2,888
Unit 4	173.8	1,871	Unit 8	234	2,519	Unit 12	251.5	2,707

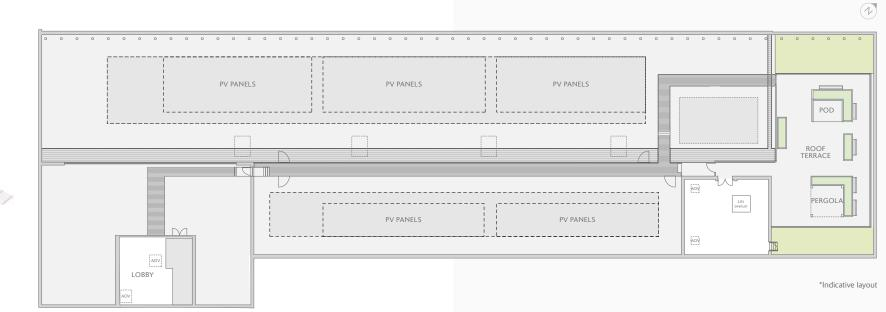
All lettable areas are approximate and calculated on a Gross External Basis.

SEGRO V-PARK GRAND UNION

ROOF TERRACE



SEGRO V-PARK GRAND UNION



RESPONSIBLE SEGRO

SPACE THAT ENABLES EXTRAORDINARY THINGS TO HAPPEN

Our Responsible SEGRO framework introduces three long-term priorities to which we can make the greatest business, environmental and social contribution.

We believe that working towards and achieving the goals within the Responsible SEGRO framework will ensure we remain a business fit for the future, one that helps our customers grow, our communities flourish and our people thrive.

In short, we will continue to create the space which enables extraordinary things to happen for many years to come.



SEGRO V-PARK GRAND UNION

See **SEGRO.com/responsiblesegro** for more information.

WWW.SEGRO.COM/V-PARKGRANDUNION



CHAMPIONING LOW-CARBON GROWTH

We will enable our people, our customers and our suppliers to achieve longterm sustainable growth while reducing emissions.



INVESTING IN OUR LOCAL COMMUNITIES AND ENVIRONMENTS

We will create and implement Community Investment Plans for every key market in our portfolio.

NURTURING TALENT

We will increase the overall diversity of our own workforce throughout the organisation.

20

A POSITIVE **IMPACT** ON COMMUNITY AND BUSINESSES

As part of our Responsible SEGRO framework, we invest in everyone's future prosperity – from creating training and employment opportunities to providing ongoing support and improving open spaces around our sites.

Employment & Training

We will work with you to understand your recruitment needs and, through a network of partners, help you access a local talented workforce and training providers.

Business Support

We work closely with the local authority and are well placed to support you by providing immediate access to a number of business-, economy- and training-related programmes.

Education

All customers can easily take part in our schools' programme which supports local students from disadvantaged backgrounds.

WWW.SEGRO.COM/V-PARKGRANDUNION



CONTACT

ABOUT SEGRO

SEGRO

SEGRO is a UK Real Estate Investment Trust (REIT), listed on the London Stock Exchange and Euronext Paris, and is a leading owner, manager and developer of modern warehouses and industrial property.

It owns or manages 10.4 million square metres of space (112 million square feet) valued at \pm 20.7 billion serving customers from a wide range of industry sectors. Its properties are located in and around major cities and at key transportation hubs in the UK and in seven other European countries.

See SEGRO.com for further information.

CONTACT

For more information Call: 020 3151 8621 Website: SEGRO.com/v-parkgrandunion

TERMS

Each unit is available on a new lease. Terms and rent upon application.

James Miller 020 3369 0765

Tessa English 020 3369 0837

020 3369 0856

Katy Kenealy

Richard Harman 020 3151 0028

DTRE

Jake Huntley 020 3151 0043

Charlie Wing 020 3151 0017

Maddie Moriarty 020 3151 0072

The content of this document is believed to be correct at the date of Publication. However, the Company and its retained agents accept no responsibility or liability for (or make any representation, statement or expression of opinion or warranty, express or implied, with respect to), the accuracy or completeness of the content of this document. If you would like to unsubscribe from future mailings, please contact marcomms@SEGRO.com. 01/25.

SEGRO.COM/V-PARKGRANDUNION



Developed by



SEGRO